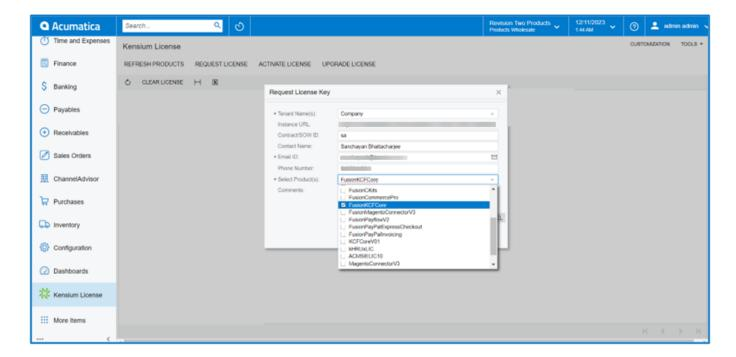


## **Request License**



- You need to click on [Request License].
- A pop-up will appear on the screen for [Request License key].
- Within the Kensium license screen you can see all the Kensium products published.
- Select the **[Product]** that you need a license for & place the license request. By filling in the requested details on the form.



Request License Key

- You must fill out all the essential fields with the necessary information.
  - o Instance URL
  - ∘ Contract/SOW ID
  - o Contact Name
  - Email ID.
  - Phone Number
  - o Select Product from the Drop-down Menu
  - o Comments
- Click on [submit].



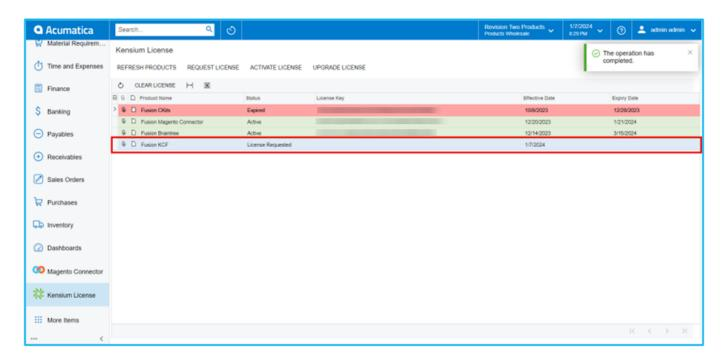


- The request will reach the concerned team at our end and a license key will be facilitated to you (via email).
- You will receive a [Product License Request] mail for the provided mail.

Product License Request		
Product Code(s)	FusionKCFCore	
Client Name	Sanchayan Bhattacharjee	
Instance URL		
Tenant Name(s)	2-Company	
Requested by	admin	
Email ID		
Phone Number		
Additional Notes		

## Mail

• Upon clicking on **[Submit]** a new line will appear on the Kensium license screen as **[License Requested]**.




Activate License





• The license key will be provided by the support team to your email address, and you need to enter that and click on **[Activate License].** 



License Key Mail

