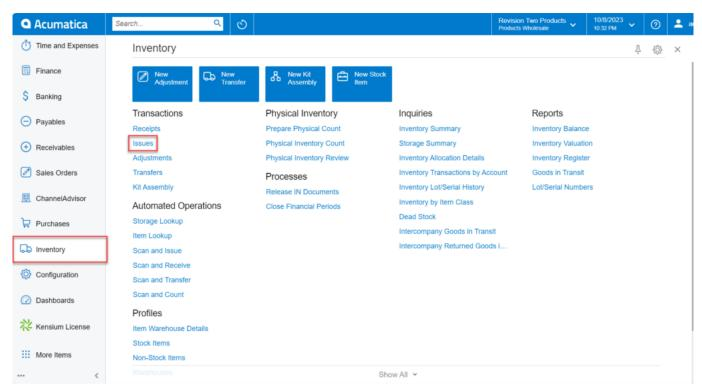


## **Issues**

Once the order is successfully processed, issues for child items are automatically generated. To access the Receipts, go to [Inventory] on the left panel and click on Inventory to select [ISSUES] as shown below.

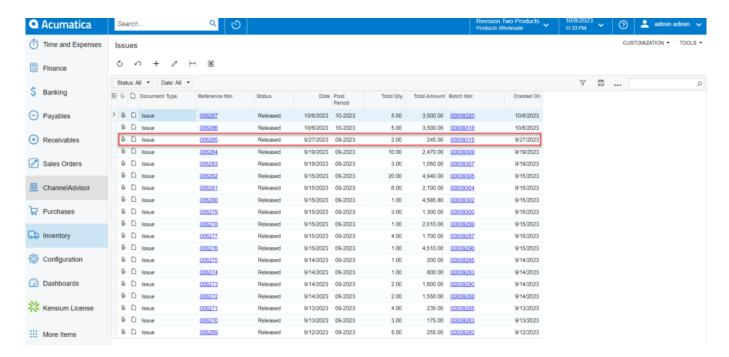


Issues screen

On Selecting the [ISSUES], the new screen will be displayed as shown below.

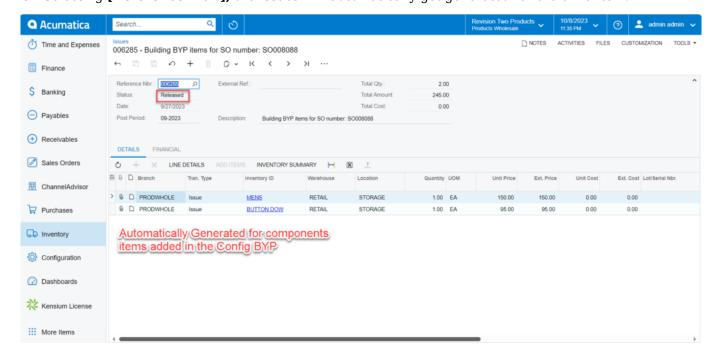






## Issues screen

On Selecting [Reference Nbr.], the Issues will automatically get generated for the child item.







## Issues screen



