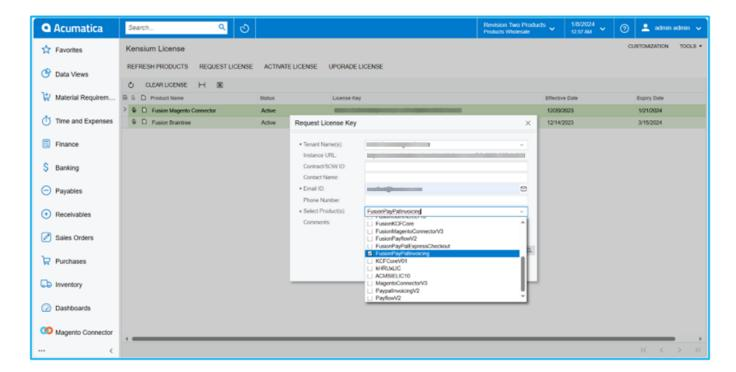


Request License



- You need to click on [Request License].
- A pop-up will appear on the screen for [Request License key].
- Within the Kensium license screen you can see all the Kensium products published.
- Select the **[Product]** that you need a license for & place the license request. By filling in the requested details on the form.



Request License Key

- You must fill out all the essential fields with the necessary information.
 - Instance URL
 - Contract/SOW ID
 - o Contact Name
 - ∘ Email ID.
 - o Phone Number
 - Select Product from the Drop-down Menu
 - o Comments
- Click on [submit].



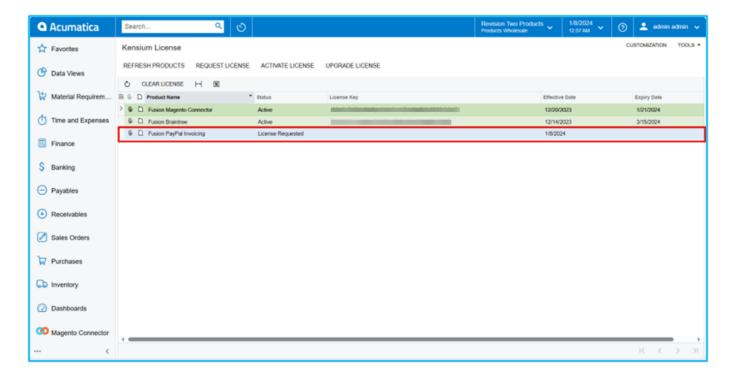


- The request will reach the concerned team at our end and a license key will be facilitated to you (via email).
- You will receive a [Product License Request] mail for the provided mail.



Mail

• Upon clicking on **[Submit]** a new line will appear on the Kensium license screen as **[License Requested]**.

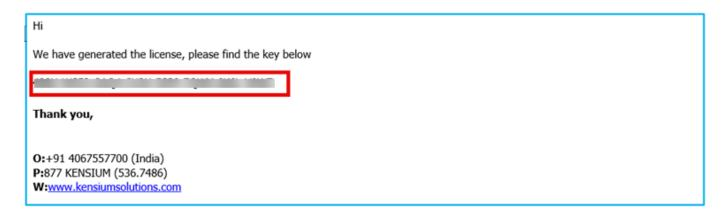


Activate License





• You will receive an email with [License Key].



License Key Mail

