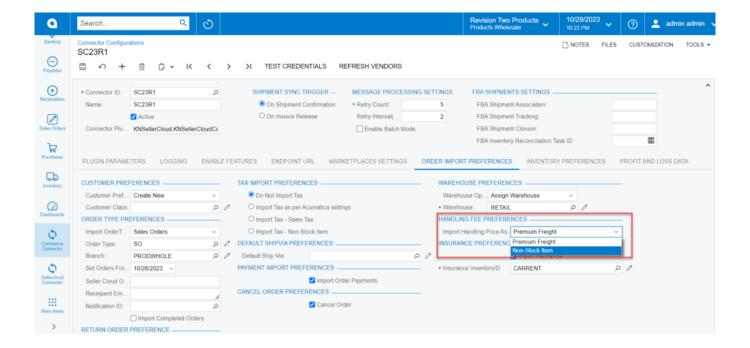


Handling Fee Preferences

When you sync an order from SellerCloud Connector to Acumatica, you have the option to select the handling fee.

- If you choose the [Import Handling Price As], the drop-down menu offers two choices.
 - Premium Flight
 - o Non-Stock Item

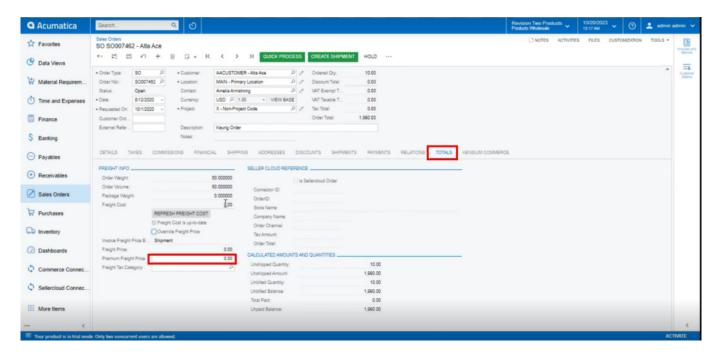


Import Handling Price AS

• If you choose **[premium freight]** here, the amount will update in the sales order when the order synchronizes.





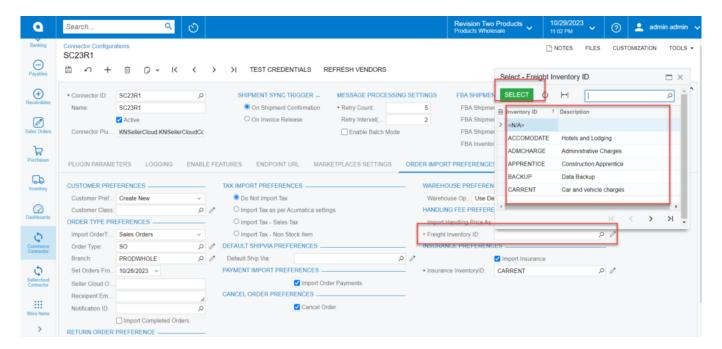


Premium Freight Price updated in sales order

- If you choose [Non-Stock Item], a [new Freight Inventory ID] will be available.
- You can select a **[non-stock item]** from the Inventory ID.





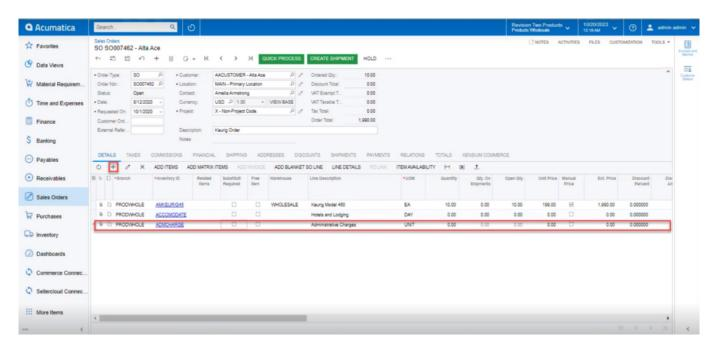


Non-stock item

- Upon selecting the non-stock item, a new line item will update in the sales order.
- You need to click on the [+] Icon and look up Branch, inventory ID.
- The sales order will be reflected with the updated pricing for the new line item.







A new line item

